Total Number of Respondents: 151

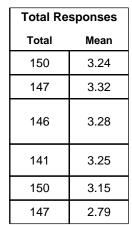
Standard 1: Welcoming all families into the school community

-	Strongly	Strongly Disagree		Disagree		Agree		y Agree
	Number	Percent	Number	Percent	Number	Percent	Number	Percent
My child's school is a safe place for my child to learn.	0	0.0 %	3	2.0 %	69	45.7 %	79	52.3 %
Principals, teachers, and staff work to develop relationships with me and my child.	1	0.7 %	16	10.7 %	84	56.0 %	49	32.7 %
feel welcome to visit my child's school.	1	0.7 %	7	4.7 %	72	48.0 %	70	46.7 %
Principals, teachers, and staff create easy ways for me and my family to participate in my child's education.	0	0.0 %	23	15.3 %	74	49.3 %	53	35.3 %
Principals, teachers, and staff value my input about my child's education.	3	2.0 %	17	11.6 %	83	56.5 %	44	29.9 %

Total Re	Total Responses							
Total	Mean							
151	3.50							
150	3.21							
150	3.41							
150	3.20							
147	3.14							

Standard 2: Communicating effectively

	Strongly	Strongly Disagree		Disagree		Agree		y Agree
	Number	Percent	Number	Percent	Number	Percent	Number	Percent
I am satisfied with the ways the school communicates with me.	5	3.3 %	7	4.7 %	85	56.7 %	53	35.3 %
Principals, teachers, and staff are willing to listen to my concerns.	0	0.0 %	6	4.1 %	88	59.9 %	53	36.1 %
Principals, teachers, and staff provide meaningful roles for parents/guardians on school committees (such as accountability, curriculum, budget, improvement, etc.).	1	0.7 %	7	4.8 %	88	60.3 %	50	34.2 %
Principals, teachers, and staff are willing to adapt to my communication needs.	2	1.4 %	4	2.8 %	92	65.2 %	43	30.5 %
I am informed about how my child is doing academically at school.	2	1.3 %	17	11.3 %	88	58.7 %	43	28.7 %
I am informed about how my child is doing socially at school.	6	4.1 %	48	32.7 %	64	43.5 %	29	19.7 %





Page 1 of 4 2/14/2017 6:01 PM

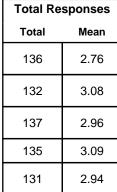
Total Number of Respondents: 151

Standard 3: Supporting student success

	Strongly Disagree		Disagree		Agree		Strongly Agree		Total Responses	
	Number	Percent	Number	Percent	Number	Percent	Number	Percent	Total	Mean
The school provides me with information to support my child's education at home.	4	2.8 %	18	12.7 %	83	58.5 %	37	26.1 %	142	3.08
Teachers update me on my child's progress.	2	1.4 %	28	19.9 %	79	56.0 %	32	22.7 %	141	3.00
School staff updates me on my school's progress (such as school goals, accomplishments, improvements, etc.).	3	2.2 %	33	23.9 %	73	52.9 %	29	21.0 %	138	2.93
I attend conferences with teachers to talk about my child's learning.	0	0.0 %	2	1.4 %	44	30.8 %	97	67.8 %	143	3.66
If my child were having trouble in school, I would know how to get extra help for my child.	5	3.5 %	35	24.8 %	68	48.2 %	33	23.4 %	141	2.91

Standard 4: Speaking up for every child

	Strongly	Strongly Disagree		Disagree		Agree		Strongly Agree		Total Resp	
	Number	Percent	Number	Percent	Number	Percent	Number	Percent		Total	
My child's school helps keep me informed of the legal rights of children and families.	7	5.1 %	41	30.1 %	65	47.8 %	23	16.9 %		136	
When problems and conflicts arise, the school has systems in place to quickly resolve them.	2	1.5 %	17	12.9 %	82	62.1 %	31	23.5 %		132	
My school helps me understand how the school system works (like policies, forms, applications, deadlines, etc.).	5	3.6 %	22	16.1 %	83	60.6 %	27	19.7 %		137	
School staff listens to my ideas for meeting my child's needs.	1	0.7 %	19	14.1 %	82	60.7 %	33	24.4 %		135	
School staff helps guide me and my child to meet my child's goals to prepare for high school graduation and beyond.	5	3.8 %	31	23.7 %	62	47.3 %	33	25.2 %		131	





Page 2 of 4 2/14/2017 6:01 PM

Total Number of Respondents: 151

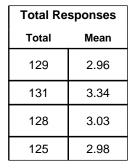
Standard 5: Sharing power

	Strongly	Strongly Disagree		Disagree		Agree		Strongly Agree	
	Number	Percent	Number	Percent	Number	Percent	Number	Percent	
The school provides leadership opportunities for parents/guardians.	0	0.0 %	15	11.6 %	78	60.5 %	36	27.9 %	
feel that I am a partner with the school in making decisions that impact children at the school.	2	1.5 %	38	29.0 %	65	49.6 %	26	19.8 %	
The school provides opportunities for families to voice opinions about policies, practices, and programs.	2	1.6 %	20	15.7 %	71	55.9 %	34	26.8 %	
Our family-school partnership organizations (such as PTA/PTO, Accountability, Booster, etc.) represent all families in our school.	7	5.5 %	25	19.7 %	67	52.8 %	28	22.0 %	

Total Re	Total Responses						
Total	Mean						
129	3.16						
131	2.88						
127	3.08						
127	2.91						

Standard 6: Collaborating with community

	Strongly Disagree		Disagree		Agree		Strongly Agree	
	Number	Percent	Number	Percent	Number	Percent	Number	Percent
The school connects me to community resources (such as clubs, activities, community education programs, etc.).	4	3.1 %	26	20.2 %	70	54.3 %	29	22.5 %
The school is an important center of the community.	1	0.8 %	6	4.6 %	72	55.0 %	52	39.7 %
The culture/climate of my school community encourages parents/guardians to talk about educational issues.	2	1.6 %	22	17.2 %	74	57.8 %	30	23.4 %
The school organizes support from community partners.	3	2.4 %	22	17.6 %	75	60.0 %	25	20.0 %





Page 3 of 4 2/14/2017 6:01 PM

Total Number of Respondents: 151

Jeffco 2020 Vision

	Y	es	N	lo	Total Responses		
	Number Percent		Number Percent		Total	Mean	
Are you familiar with the Jeffco 2020 Vision?	45	34.4 %	86	65.6 %	131	0.34	

The school does a good job at increasing student:

	Strongly Disagree		Disagree		Agree		Strongly Agree	
	Number	Percent	Number	Percent	Number	Percent	Number	Percent
a. Content mastery (e.g. math, science, ELA, etc.)	0	0.0 %	8	6.3 %	87	68.0 %	33	25.8 %
b. Critical thinking and creativity	0	0.0 %	11	8.7 %	84	66.1 %	32	25.2 %
c. Civic and global engagement	4	3.1 %	19	14.7 %	83	64.3 %	23	17.8 %
d. Communication	1	0.8 %	14	10.7 %	89	67.9 %	27	20.6 %
e. Self-direction and personal responsibility	1	0.8 %	14	10.7 %	85	64.9 %	31	23.7 %

Total Responses						
Total	Mean					
128	3.20					
127	3.17					
129	2.97					
131	3.08					
131	3.11					

